# VIII-FUJI LED Display





### **VIII-FUJI SERIES**

A new generation of the Velocity Series, VIII-Fuji Series, extends the Lighthouse's best-selling outdoor video display VII-Series, which has been shining in hundreds of global venues, including sports stadiums, arenas, universities, airports, transportation hubs, theme parks, casinos, shopping malls, racecourses, and digital out-of-home media. Its stability, quality, and reliability have been well-recognized worldwide.

Velocity VIII-Fuji Series builds on the proven platform of the VII-Series, offering much better performance in terms of thinner profile, lighter-weight, better cost, and power efficiency than VII-Series.

# VIII-FUJI

The Best Outdoor LED Display Products

## VIII-Fuji v.s. VII

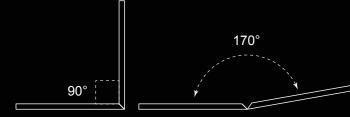
- Lighter in weight
- Slimmer panel profile
- Wider viewing angle
- Lower power consumption



## IMPACTFUL CURVED SCREEN AVAILABLE

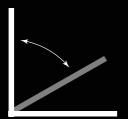
VIII-Fuji Series with 105mm low profile and specially-designed angled cabinet edges enables an L-shape cornered or mild-curved surface installation with the minimal mechanical gap. It can accommodate the shape of the buildings and rooftops to provide an immersive visual effect to the crowds.

**CURVE SCREEN READY** 



eamless Gap for

Minimum Gap for 20° ~ 90°










## **VARIOUS PIXEL PITCH OPTIONS**

VIII-Fuji Series comes with a 1m x 1m cabinet size with 3 pixel pitch options (6mm / 8mm / 10mm) to cater to any screen size and resolution.



### VIII-Fuji-6, VIII-Fuji-8, VIII-Fuji-10

| 10m x 10m | 32.80 ft. x 32.80 ft.    |  |  |
|-----------|--------------------------|--|--|
| 9m x 9m   | 295.20 ft. x 295.20 ft.  |  |  |
| 8m x 8m   | 262.40 ft. x 262.40 ft.  |  |  |
| 7m x 7m   | 229.60 ft. x 229.60 ft.  |  |  |
| 6m x 6m   | 196.80 ft. x 196.80 ft.  |  |  |
|           | 2164.00 ft. x 164.00 ft. |  |  |
| 4m x 4m   | 131.23 ft. x 131.23 ft.  |  |  |
|           | 3.28ft x 3.28ft          |  |  |





#### **SUNLIGHT READABLE**

VIII-Fuji Series offers 6,000 nits (or 7,000 nits optional) high brightness, which ensures clear visibility in the direct sunlight.



#### **WEATHERPROOF DESIGN**

VIII-Fuji Series achieves IP65
water-resistant rating and is certified
to withstand the extreme climate.



#### **COMPATIBLE WITH NOVASTAR**

The VIII-Fuji Series is compatible with the user-friendly and universally accepted NOVASTAR video processor.



#### **OUTSTANDING VISIBILITY**

Lighthouse's video processing architecture results in the best visual performance under direct viewing or through camera shootings, which thanks to the high refresh rate without scarifying from Electromagnetic Compliance (EMC) requirement.



#### **SAFETY THERMAL CONTROL**

VIII-Fuji Series features an advanced heat dissipation mechanism that prevents overheating without the need for ventilation fans, thus reducing operating noise and improving energy efficiency.



#### **FLEXIBLE INSTALLATION**

VIII-Fuji Series can accommodate curved installation with a minimal mechanical gap from a mild curve to a 90-degree corner installation.

| Visual Characteristics            |       | VIII-Fuji-6  | VIII-Fuji-8   | VIII-Fuji-10 |
|-----------------------------------|-------|--------------|---------------|--------------|
| Brightness                        | Nits  |              | 6000          |              |
| Visual Viewing Angle - Horizontal | Deg.  | 160(-80/+80) | 160(-80/+80)  | 160(-80/+80) |
| Visual Viewing Angle - Vertical   | Deg.  | 115(-60/+55) | 120(-65/+55)  | 130(-70/+60) |
| Pixel Configuration               | R/G/B |              | SMD           |              |
| Pixel Pitch                       | mm    | 5.925        | 8.33          | 10.417       |
| Refresh Rate                      | Hz    |              | ≥5040         |              |
| Processing Depth                  | bit   |              | 16            |              |
| Modular Characteristics           |       |              |               |              |
| No. of Modules Per Panel          | w x h |              | 2 x 3         |              |
| Aspect Ratio                      |       |              | 1:1           |              |
| Panel Width                       | mm    |              | 1,000 / 3.28' |              |
| Panel Height                      | mm    |              | 1,000 / 3.28' |              |
| Panel Weight                      | kg    |              | 25/sqm        |              |
| Resolution of Panel               | w x h | 168 x 168    | 120 x 120     | 96 x 96      |
| Environmental                     |       |              |               |              |
| Ingress Protection (Front / Rear) | IP    |              | IP65 / 65     |              |
| Lifetime (50% brightness)         | hrs   |              | ≥ 100,000     |              |
|                                   |       |              |               |              |

<sup>\*</sup> Lighthouse reserves the right to change any specifications without notice.

# Potential is Endless

